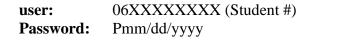
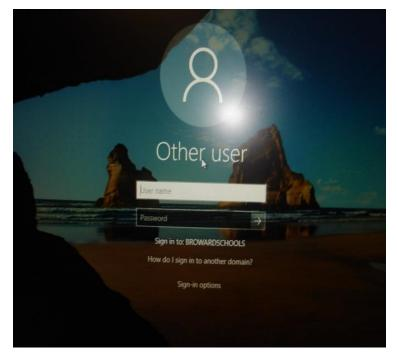


Below is a Quick Guide to assist you in continuing our children's education from Home. Remember that Learning Never Closes and continuing education in these difficult times is our top priority.

Note: If you have a school computer, please start from step 1. Otherwise skip to Step 3.


1. Login to the computer with your credentials





2. Double Click on Google Chrome

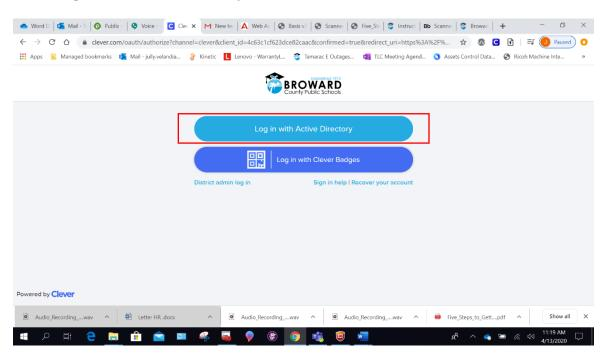





3. Type the following Link:


https://sso.browardschools.com

4. Click Login with Active Directory



5. Select Canvas





6. Go to the Dashboard to see all your courses

	Dashboard				0
Account		÷			:
<u>ිරි</u> Dashboard					
E Courses	HOMEROOM:	-Semester 2			
Calendar	HOMEROOM: Semester 2,	-Semest 2019	Ŗ	- - -	
d≣b					

You are ready to begin your online learning adventure!